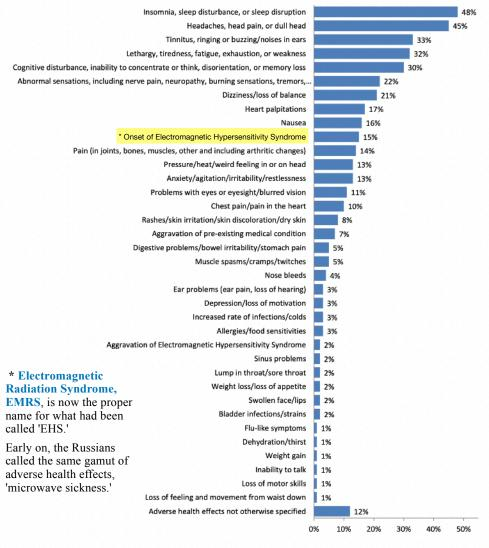
March 6, 2015

New or Worsened Symptoms Reported by 92 Individuals after Exposure to Wireless Smart Meters in Australia¹



¹ Federica Lamech, MBBS, Self-Reporting of Symptom Development from Exposure to Radiofrequency Fields of Wireless Smart Meters in Victoria, Australia: A Case Series. Alternative Therapies, Nov/Dec 2014, Vol. 20, No. 6, pages 28-38. NIH PMID 25478801 (http://www.alternative-therapies.com and http://www.ncbi.nlm.nih.gov/pubmed/25478801).

Additional Resources: 1. "I was fine: How smart meters impact lives" – Grassroots Environmental Ed: https://www.youtube.com/watch?v=AeLfBlrbtyo&t=18s. 2. "Wireless wake-up call | Jeromy Johnson | TEDxBerkeley" – https://www.youtube.com/watch?v=F0NEaPTu9oI. Jeromy Johnson is an engineer from the heart of Silicon Valley. He was a total user of wireless devices before he fell ill from 'smart' meter radiation. 3. The EMF Medical Conference 2021 (online).

Symptoms After Exposure to Smart Meter Radiation

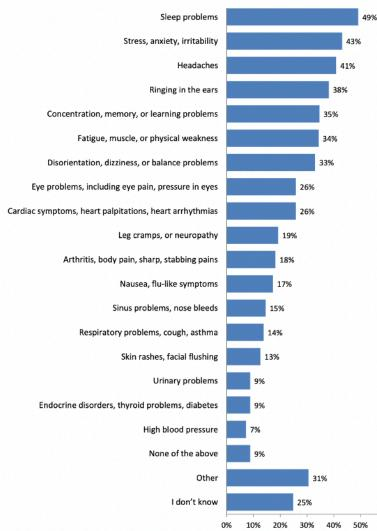
https://stopsmartmetersau.files.wordpress.com/2015/03/symptoms-after-exposure-to-smart-meter-radiation.pdf Also see online the personal comments in "Exhibit D – Smart Meter Health Effects Survey and Results" pp. 64-96 (PRE-FILED TESTIMONY OF RICHARD CONRAD, Ph.D MPUC

Docket No. 2011-00262. to the Maine Public Utilities Commission)

March 6, 2015

Ronald M. Powell, Ph.D.

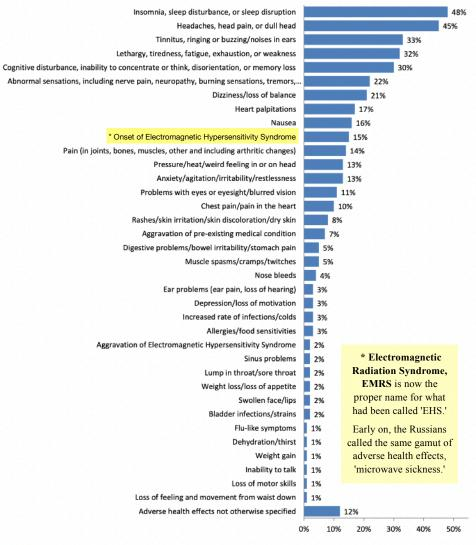
New or Worsened Symptoms Reported by 318 Individuals after Exposure to Wireless Utility Meters in the USA¹



¹ Ed Halteman, Ph.D., statistics, Final Results Summary: Wireless Utility Meter Safety Impacts Survey, September 13, 2011, p. 22 (<u>http://emfsafetynetwork.org/wp-content/uploads/2011/09/Wireless-Utility-Meter-Safety-Impacts-Survey-Results-Final.pdf</u>). 97 percent of respondents to full survey were in the USA, from 28 states with most in California (78 percent) and New York (16 percent).

March 6, 2015

New or Worsened Symptoms Reported by 92 Individuals after Exposure to Wireless Smart Meters in Australia¹



¹ Federica Lamech, MBBS, Self-Reporting of Symptom Development from Exposure to Radiofrequency Fields of Wireless Smart Meters in Victoria, Australia: A Case Series. Alternative Therapies, Nov/Dec 2014, Vol. 20, No. 6, pages 28-38. NIH PMID 25478801 (http://www.alternative-therapies.com and http://www.ncbi.nlm.nih.gov/pubmed/25478801).

Additional Resources: 1. "I was fine: How smart meters impact lives" – Grassroots Environmental Ed: https://www.youtube.com/watch?v=AeLfBlrbtyo&t=18s. 2. "Wireless wake-up call | Jeromy Johnson | TEDxBerkeley" – https://www.youtube.com/watch?v=F0NEaPTu9oI. Jeromy Johnson is an engineer from the heart of Silicon Valley. He was a total user of wireless devices before he fell ill from 'smart' meter radiation. 3. The EMF Medical Conference 2021 (online).

Symptoms After Exposure to Smart Meter Radiation

https://stopsmartmetersau.files.wordpress.com/2015/03/symptoms-after-exposure-to-smart-meter-radiation.pdf Also see online the personal comments in "Exhibit D – Smart Meter Health Effects Survey and Results" pp. 64-96 (PRE-FILED TESTIMONY OF RICHARD CONRAD, Ph.D MPUC

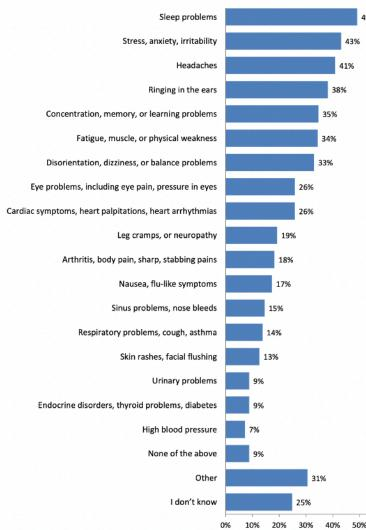
Docket No. 2011-00262. to the Maine Public Utilities Commission)

March 6, 2015

Ronald M. Powell, Ph.D.

49%

New or Worsened Symptoms Reported by 318 Individuals after Exposure to Wireless Utility Meters in the USA¹



¹ Ed Halteman, Ph.D., statistics, Final Results Summary: Wireless Utility Meter Safety Impacts Survey, September 13, 2011, p. 22 (<u>http://emfsafetynetwork.org/wp-content/uploads/2011/09/Wireless-Utility-Meter-Safety-Impacts-Survey-Results-Final.pdf</u>). 97 percent of respondents to full survey were in the USA, from 28 states with most in California (78 percent) and New York (16 percent).